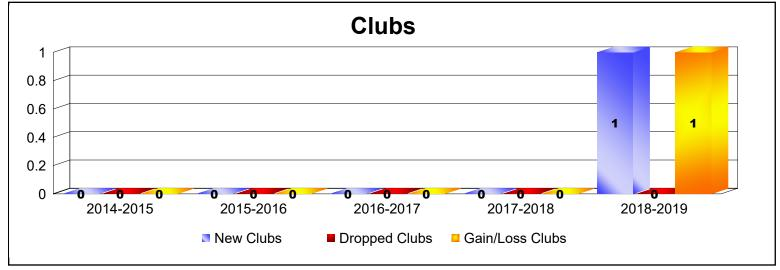
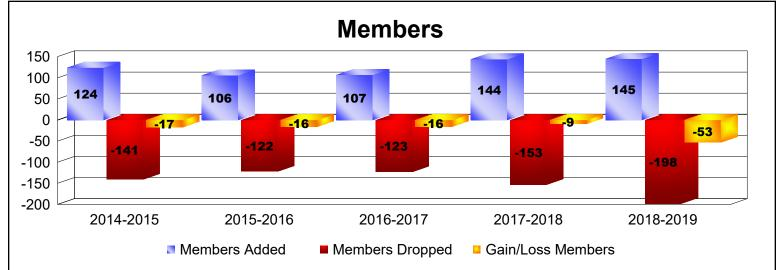
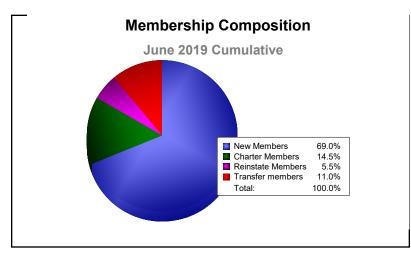
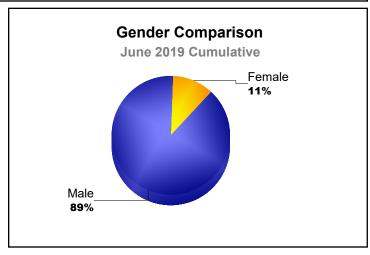
District 110CW As of June 2019 Cumulative

Year	New Clubs	Dropped Clubs	Gain/ Loss Clubs	New Members	Charter Members	Reinstate Members	Transfer Members	Total Member Added	Total Members Dropped	Gain/ Loss Members
2014-2015	0	0	0	112	0	10	2	124	-141	-17
2015-2016	0	0	0	96	0	8	2	106	-122	-16
2016-2017	0	0	0	96	0	6	5	107	-123	-16
2017-2018	0	0	0	110	0	22	12	144	-153	-9
2018-2019	1	0	1	100	21	8	16	145	-198	-53
Average	0	0	0	103	4	11	7	125	-147	-22









MBR0065 Page 1 of 1 10/23/2019 1:29:17PM